IT114

GL Sciences Inc.

Improvement of purification using HPLC column \sim Comparison between column chromatography and preparative HPLC \sim

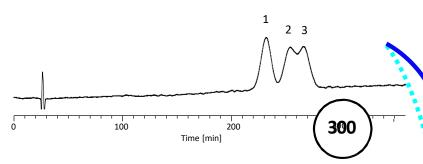
To purify crude product of organic synthesis or to isolate some compounds from natural product, column chromatography with silica gel of 50 µm - 200 µm particle is generally used. However, separation efficiency can be improved by use of 5 μ m - 10 μ m particle for HPLC column. Moreover, separating time can be reduced because

optimal flow rate for 5 μm - 10 μm particle is faster than that for 50 μm - 200 μm particle.

We recommend purification using HPLC when sufficient performance is not offered with conventional column chromatography or flash column chromatography. (C. Aoyama)

Separation using 50 µm particle

(Flow rate: 0.1 mL/min)



Conditions;

Column : ODS column (250 × 4.6

mm I.D.)

: A) CH₃CN Eluent

B) 0.1% HCOOH in H₂O A/I

= 40/60, v/v: 40 °C

Column Temperature

Detection

: UV 270 nm

Injection Volume

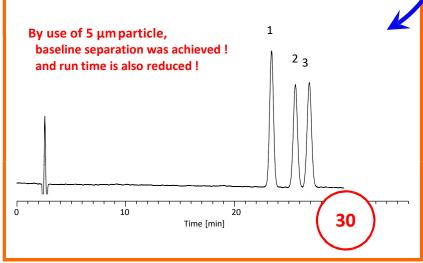
: 10 µL

- 1. sec-Butyl p-Hydroxybenzoate
- 2. iso-Butyl p-Hydroxybenzoate
- 3. n-Butyl p-Hydroxybenzoate

Even when separation is difficult with conventional column chromatography, ...

Separation using 5 µm particle

(Flow rate: 1.0 mL/min)



If flow rate was increased as the particle size was unchanged, ...

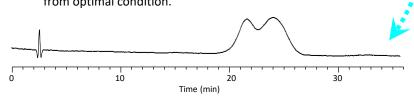
In general, optimal flow rate bears an inverse relation to particle size.

Particle size [µm] Typical flow rate* [mL/min]

2	2.5
3	1.7
5	1.0
10	0.5
20	0.2
50	0.1

Separation with 50 μm particle and 1.0 mL/min

Separation got worse because the flow rate was shifted from optimal condition.





* Optimal value for ODS column of 4.6 mm inner diameter.

An Example of Scale-up using HPLC column

If inner diameter of HPLC column is changed to another, almost the same elution order and retention time should be obtained by adjusting flow rate depending on the inner diameter. Therefore, solvent usage and sample amount can be saved by using columns of small inner diameter for investigation of HPLC condition. (Detail information about relation between inner diameter of column and flow rate is described in LC technical note No.87.)

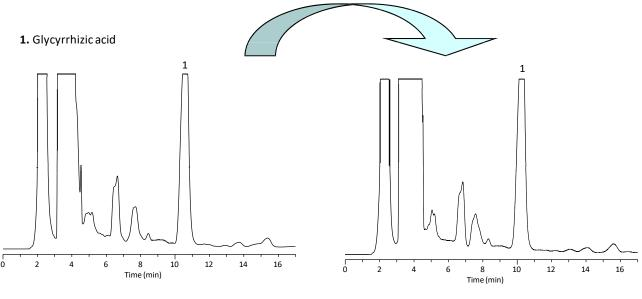
Conditions;

Column : Inertsil ODS-3 (5 μm, 250 mm length) Eluent B) 0.1 % CF₃COOH in H₂O : A) CH₃CN

A/B = 40/60, v/v

: 40 °C Temp. Detection : UV 270 nm

Sample : Glycyrrhizae radix extract (2.0 mg/mL) By switching inner diameter of column, 20 times increase of loading amount was achieved without changing the elution order.



Inner diameter : 4.6 mm Flow rate : 1.0 mL/min Injection volume : 160 µL Loading amount : 0.32 mg

GL Sciences B.V.

5652 AS Eindhoven

Phone: +31 (0)40 254 95 31

Email: info@glsciences.eu

Web: www.glsciences.eu

The Netherlands

De Sleutel 9

Inner diameter : 20 mm Flow rate : 18.9 mL/min Injection volume : 3.0 mL **Loading amount** : 6.0 mg

GL Sciences disclaims any and all responsibility for any injury or damage which may be caused by this data directly or indirectly. We reserve the right to amend this information or data at any time and without any prior announcement.

GL Sciences, Inc. Japan

22-1 Nishishinjuku 6-Chome Shinjuku-ku, Tokyo, 163-1130, Japan Phone: +81-3-5323-6620 Fax: +81-3-5323-6621

Email: world@gls.co.jp

Web: www.glsciences.com

International Distributors

Visit our Website at: https://www.glsciences.com/company/distributor.html

GL Sciences (ShangHai) Ltd.

Tower B, Room 2003, Far East International Plaza. NO,317 Xianxia Road, Changning District.

Shanghai, China P.C. 200032 Phone: +86 (0)21-6278-2272 Email: contact@glsciences.com.cn Web: www.glsciences.com.cn

GL Sciences, Inc. USA

4733 Torrance Blvd. Suite 255 Torrance, CA 90503 Phone: 310-265-4424

310-265-4425

Email: info@glsciencesinc.com Web: www.glsciencesinc.com

